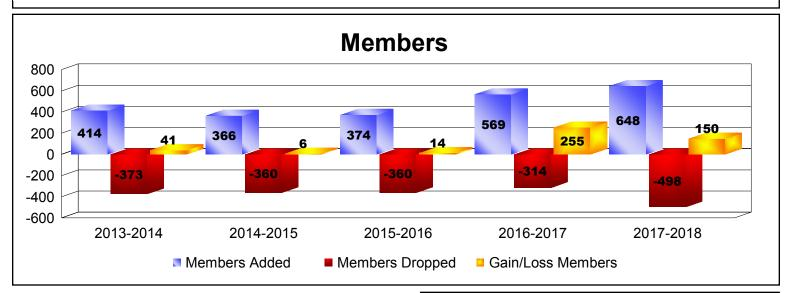
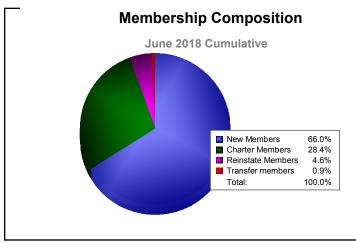
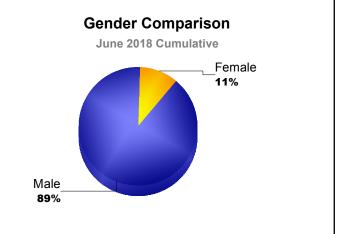
Year	New Clubs	Dropped Clubs	Gain/ Loss Clubs	New Members	Charter Members	Reinstate Members	Transfer Members	Total Member Added	Total Members Dropped	Gain/ Loss Members
2013-2014	5	-4	1	249	154	5	6	414	-373	41
2014-2015	4	-2	2	220	124	16	6	366	-360	6
2015-2016	2	-6	-4	247	110	12	5	374	-360	14
2016-2017	5	-2	3	323	177	59	10	569	-314	255
2017-2018	6	-4	2	428	184	30	6	648	-498	150
Average	4	-4	1	293	150	24	7	474	-381	93
6 4 2 0 -2 -4 -6	5		4	2	2-6	-4	5	3	4	
0	2013-2014		2014-2015		2015-20	016	2016-2017		2017-2018	
			New Clubs		Dropped	Clubs 🗧 G	Gain/Loss Clubs			







MBR0065